

HO 24 W/840

LUMILUX T5 HO | Tubular fluorescent lamps 16 mm, high output



Product benefits

- Excellent luminous flux
- Up to 20 % more economical than LUMILUX T8
- Up to 50 % smaller volume than comparable T8 lamps
- Natural colors

Product features

- \cdot Very good lumen maintenance: >90 % throughout the life of the lamp
- Long average life time: up to 24,000 h (with QUICKTRONIC ECG)
- Good color rendering group: 1B (R_a: 80...89)
- Dimmable





Technical data

Electrical data

Nominal wattage	24 W
Rated lamp efficacy (HF data)	Under clarification by authority and standardization body
Rated lamp efficacy (standard condition)	78 lm/W
Rated wattage	22.5 W

Light technical data

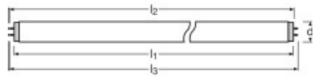
Color rendering index Ra	>=80
Rated luminous flux	1750 lm
Luminous flux at 25 °C	1750 lm
Light color	840
Color temperature	4000 K
Nominal luminous flux	1750 lm
Rated LLMF at 2,000 h	0.95
Rated LLMF at 4,000 h	0.92
Rated LLMF at 6,000 h	0.91
Rated LLMF at 8,000 h	0.90
Rated LLMF at 12,000 h	0.90
Rated LLMF at 16,000 h	0.90
Rated LLMF at 20,000 h	0.89

Dimensions & weight

Tube diameter	16 mm
Length	549.0 mm
Length with base excl. base pins/connection	549.00 mm
Diameter	16.0 mm







Product line drawing with letters

 $\mathbf{1}$

Base

Product line drawing - technical



Colors & materials

Lamp mercury content	1.5 mg

Temperatures

Lifespan

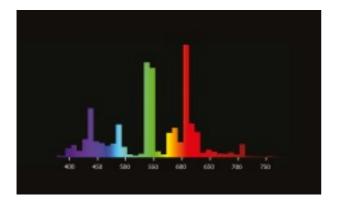
19000 h ¹⁾
19000 U -
24000 h ¹⁾
0.99
0.99
0.99
0.99
0.99
0.97
0.85
HF

 $^{1)}$ With preheat ECG

Additional product data

Base (standard designation)	G5
Appropriate disposal acc. to WEEE	Yes
Footnote used only for product	Suitable for ECG operation only/Lamp designed for internal luminaire temperatures of 3040 °C; optimum luminous flux achieved at 35 °C





Spectral power distribution

Capabilities

Suitable for indoor	Yes

Certificates & standards

EEI – Energy Label

А



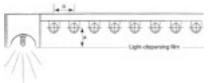
System guarantee

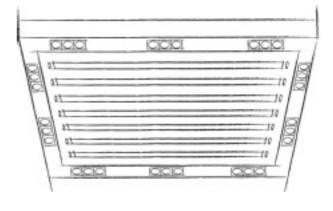
OSRAM System+ Guarantee in combination with OSRAM ECGs

Safety advice

In case of lamp breakage: www.osram.com/brokenlamp







Others graphics

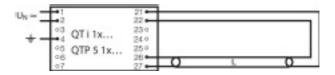
Others graphics





Messa a terra secondo CEI EN 60598

Figura 7 QUICKTFONC* PROFESSIONAL per 1 collegamento di due lampade fisorescenti tubolari LUMILUX* 18W, S6W, S8W



Circuit diagram

Circuit diagram



Circuit diagram



References / Links

For more information on QUICKTRONIC electronic control gear go to

www.osram.com/QUICKTRONIC

Disclaimer

Subject to change without notice. Errors and omission excepted. Always make sure to use the most recent release.